HP640



Constant-Directivity Horn

General Product Description


The Electro-Voice[®] HP640 is a wide-range, flat-front, constant-directivity, high-frequency horn. With the HP640, a horizontal dispersion angle is controlled over a frequency range of 500 Hz to 20 kHz, and the vertical angle is controlled from 1.5 kHz to 20 kHz, both with unusual precision and adherence to the intended angle. Furthermore, excellent loading is maintained to a low frequency of 500 Hz.

The flat-front design makes the HP640 suitable for all modern boxed and clustered systems. A special vaned waveguide throat detail gives the HP640 unusually uniform vertical directivity control in the top octaves when compared to similar 2-inch-throat horn designs.

Architects' and Engineers' Specifications

The horn shall be of the constant-directivity type. It shall produce a horizontal beamwidth (6-dB-down angle) of 60 degrees, deviating no more than 20 degrees from this angle over the frequency range of 500 to 20,000 Hz. It shall produce a vertical beamwidth of 40 degrees, deviating no more than 10 degrees from this angle over the frequency range of 1,500 to 20,000 Hz. In addition, it shall provide useful acoustic loading at all frequencies above 500 Hz.

The horn shall be of hybrid fiberglass-and-zinc construction. The initial throat section shall be



constructed on die-cast zinc and shall be integrally laminated into the fiberglass portion of the horn.

The horn shall possess a throat of 4.9 cm (1.94-in.) diameter, and its flange shall be provided with four clearance holes for $\frac{1}{4}$ -20 bolts, located on a 10.2 cm (4.0 in.) circle for the mounting of the compression driver. The horn shall be 33.0 cm (13.0 in.) high, 71.1 cm (28.0 in.) wide and 43.7 cm (17.2 in.) long. It shall weigh no more than 4.3 kg (9.5 lb).

The horn shall be the Electro-Voice HP640 constant-directivity horn.

Specifications: -

The following specifications are in accordance with or exceed the AES Recommended Practice for Specification of Loudspeaker Components Used in Professional Audio and Sound Reinforcement (AES2-1984; ANSI S4.26-1984).

Horizontal Beamwidth:

60° (+20°, -10°) (-6 dB 1.6 kHz to 20 kHz)

Vertical Beamwidth:

40° (+20°, -10°) (-6 dB, 1.25 kHz to 20 kHz)

Directivity Factor \mathbf{R}_{θ} (Q):

17.8 (average 1.6 kHz to 20 kHz)

Directivity Index D_i:

12.5 dB (+2.0, -3.0 dB) 10 log R_a, (average 1.6 kHz to 20 kHz)

Lowest Recommended Crossover Frequency:

500 Hz

Construction:

Polyester resin and glass-fiber laminate integrally molded to a die-cast zinc throat section. This hybrid construction assures a rigid driver mount, accurate, loss-free throat-wave transmission and low total weight compared to horns of similar size.

Mechanical Connection of Driver:

Bolt on; standard 2" diameter throat, 5" diameter mounting flange and four clearance holes for $\frac{1}{4}$ " bolts on a 4" diameter bolt circle.

Recommended Driver:

DH1A, DH2A, DH2As2

Weight:

4.3 kg (9.5 lb)

Electro-Voice®

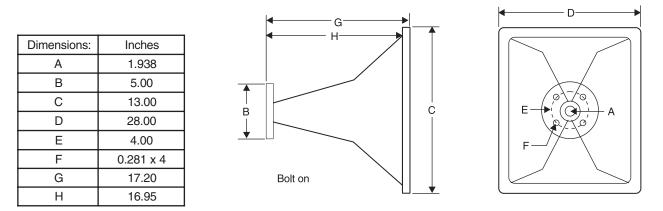


Figure 1: Dimensions

Directivity

The axial directivity factor $R_{_\theta}$ (formerly Q) of the HP640 horn was computed at each one-third-octave center frequency from the horizontal/vertical polars. The graph in Figure 2 illustrates this data over the range 500 Hz to 20 kHz. The axial frequency response of the HP640 with a particular driver is in close correspondence to that driver's power response above 1 kHz.

Beamwidth

A plot of the HP640's 6-dB-down total included beamwidth angle is shown in Figure 3 for each one-third-octave center frequency. The horizontal beamwidth is maintained at 60° (+10°, -10°) over the range 500 Hz to 20 kHz. Vertical beamwidth control occurs only above 1.5 kHz because of the relatively short vertical dimension of the horn's mouth.

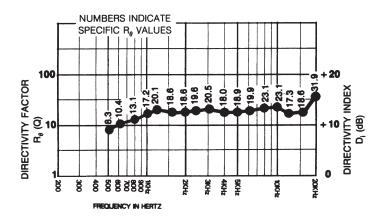


Figure 2: Directivity vesus Frequency

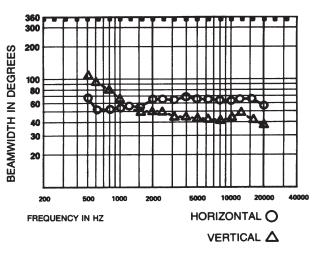


Figure 3: 6-dB-Down Beamwidth versus Frequency

USA 12000 Portland Ave South, Burnsville, MN 55337, Phone: 952-884-4051, FAX: 952-884-0043 Canada 705 Progress Avenue, Unit 46, Scarborough, Ontario, Canada, M1H2X1, Phone: 416-431-4975, 800-881-1685, FAX: 416-431-4588 Hirschberger Ring 45, D94315, Straubing, Germany, Phone: 49 9421-706 0, FAX: 49 9421-706 287 Germany France Parc de Courcerin, Alle Lech Walesa, Lognes, 77185 Marne La Vallee, France, Phone: 33/1-6480-0090, FAX: 33/1-6480-4538 Unit 23, Block C, Slough Business Park, Slough Avenue, Silverwater, N.S.W. 2128, Australia, Phone: 61/2-9648-3455, FAX: 61/2-9648-5585 Unit E & F, 21/F, Luk Hop Industrial Bldg., 8 Luk Hop St., San PO Kong, Kowloon, Hong Kong, Phone: 852-2351-3628, FAX: 852-2351-3329 Australia Hong Kong 5-3-8 Funabashi, Setagaya-ku, Tokyo, 156-0055 Japan, Phone: +81 (0) 3-5316-5020, FAX: +81 (0) 3-5316-5031 Japan Singapore 3015A Ubi Rd 1, 05-10, Kampong Ubi Industrial Estate, Singapore 408705, Phone: 65-746-8760, FAX: 65-746-1206 Av. Parque Chapultepec #66-201, Col. El. Parque Edo. Mex. 53390, Phone: (52) 5358-5434, FAX: (52) 5358-5588 Mexico ιк 4, The Willows Centre, Willow Lane, Mitcham, Surrey CR4 4NX, UK, Phone: 44 181 640 9600, FAX: 44 181 646 7084 12000 Portland Ave South, Burnsville, MN 55337, Phone: 952-887-7424, FAX: 952-887-9212 Africa, Mid-East 12000 Portland Ave South, Burnsville, MN 55337, Phone: 952-887-7491, FAX: 952-887-9212 Latin America

www.electrovoice.com • Telex Communications, Inc. • www.telex.com © Telex Communications, Inc. 02/2001 Part Number 38109-955 Rev A



For customer orders, contact the Customer Service department at 800/392-3497 Fax: 800/955-5831 For warranty repair or service information, contact the Service Repair department at 800/685-2606 For technical assistance, contact Technical Support at 866/78 AUDIO Please refer to the Engineering Data Sheet for warranty information. Specifications subject to change without notice.